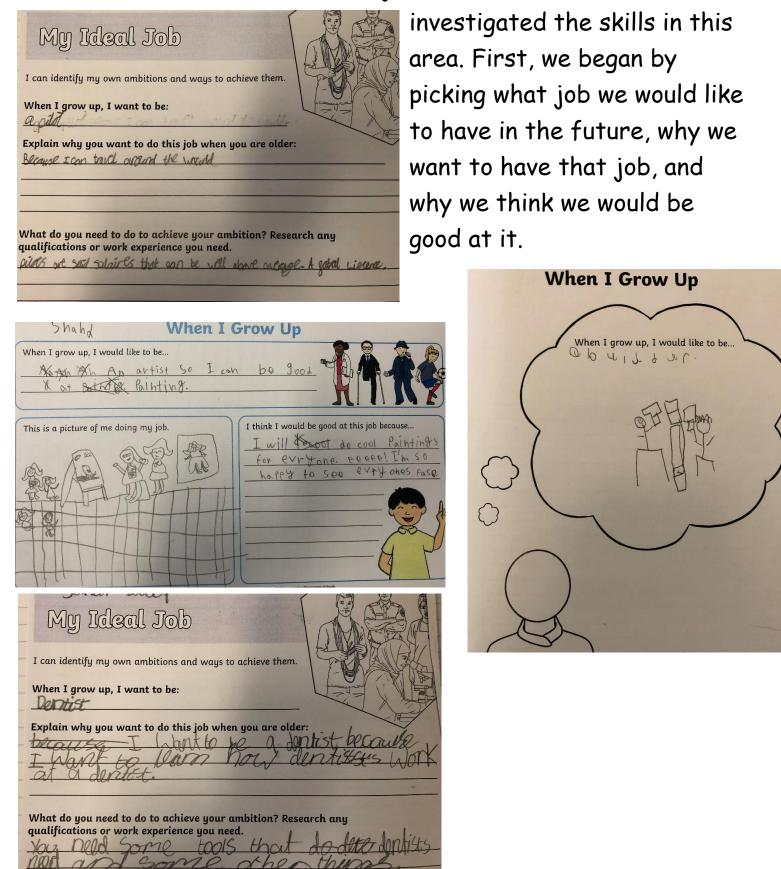
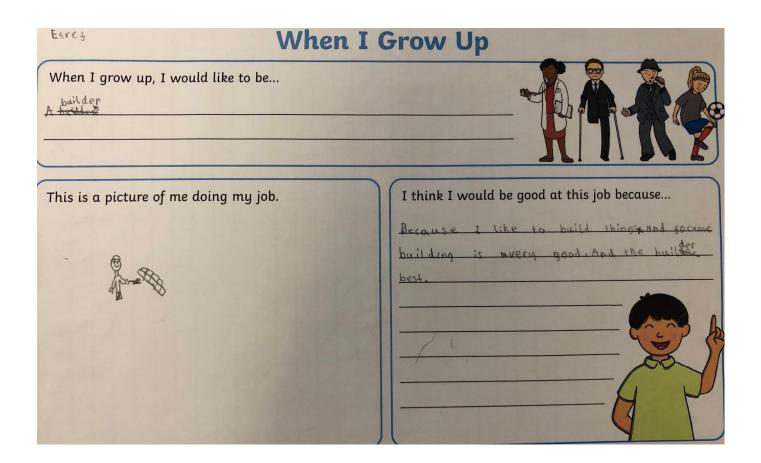
## What skills do I need to become a ...?

We carried out our own online research to answer the question: What skills do I need to become a...? The idea was that we chose our own dream job for the future, and





Next, we performed out own research by looking at lots of different websites and watched some videos to find out more about our dream careers, and what skills we would need to succeed in that field.

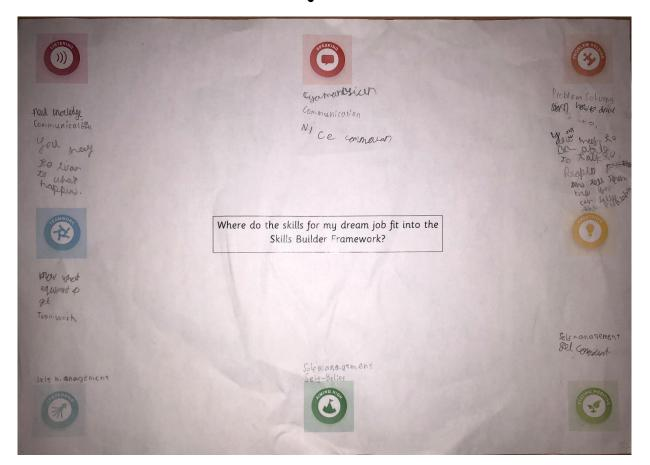








We then looked at the Skills Builder framework that we use in school, and thought about how the skills we researched last week could be applied to these. We worked in groups to figure out and decide which skills fit where within the framework, and how these are useful for our jobs.



()) potent for here to ghe palet when some some used istending to people	ty	bouhow b complicated bood eyesinght ind colour-of ormal Vision.
Deltoric vormality stuk vojstver vo se chodes klong vision studion.	Where do the skills for my dream job fit into the Skills Builder Framework?	basians have to go to unwithen to make makens for resple that git hew duscesses
L cadeconie chicle		conjuble abil of mathod when tomand fin chan are period have to seat with po- Activity nor live Talk to the our trigge use kare-Bridning be gift and anrelidge.

After applying all this knowledge to our Skills Builder Framework, we worked in groups to create a story board for our videos. We worked with children who has a different career choice so that we were able to see a wide range of different fields of work and skill choices. We discussed what each job was, and the skills we needed to work well in this

area. We found that there was some overlap with certain skills, for example teamwork or communication.









and being filmed.

Once our story boards were completed, we began filming. We prepared a script to help us and used our story boards to make sure we included the full skill set for each career. We worked well in our groups and took turns in both filming



After filming was complete, we began to edit our videos. We added text, music and played around with the other effects to make the videos more entertaining. We got to use lots of our ICT skills to develop this video.



Once our videos were filmed and edited, we watched each group's final pieces. We discussed the different jobs, why those skills are important, and if there was any overlap between skills in different job fields.